
Initial Stage 1

The Golden Rules

There are two golden rules of sight-reading – know them as well as you know your own name and you'll end up sight-reading music as well as you are sight-reading these words!



Playing the notes is not really a big problem in sight-reading. Playing them in time is not so easy. That is why it is important that you **always count**.

Music only really makes sense when it keeps going – if music is played with pauses and hesitations it doesn't sound much like music. Try singing *Happy Birthday* with lots of pauses and you won't be very pleased with the results. That's why you must **never stop**.

Remind yourself of the two Golden Rules every time you sight-read.

Just a quick word about why it's so important to be a good sight-reader. Imagine what life would be like if you weren't very good at sight-reading words. You'd have great trouble reading a book, the back of a cereal packet or the instructions for your favourite computer games. Because you can read words fluently you can read almost anything you want.


It's the same with music – the more fluent you are the more music you will be able to play. You'll be able to learn pieces more quickly, accompany and play duets with your friends and play for the family Christmas carols. And of course you'll be able to get higher marks in music exams!

Initial Stage 6

Prepared pieces

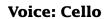
1 How many beats will you count in each bar? Clap the rhythm.

- **2** Can you spot any patterns in each piece rhythmic or melodic?
- **3** Can you name the notes in each piece?
- **4** What does **mf** mean?
- **5** Think about your hand position place it over the correct notes before you begin.
- **6** Hear each piece in your head before you play it, and choose your own voice to suit each.



Going solo

Remember to prepare each piece carefully before you play it.





Voice: Piano

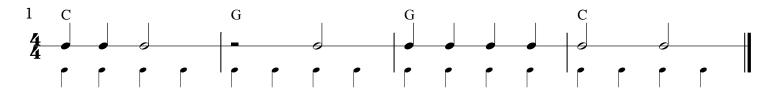


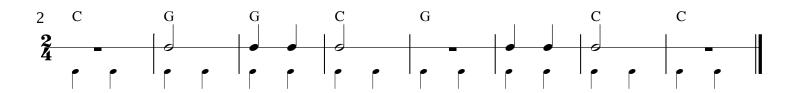
Teacher's or pupil's comments box:	
	as of

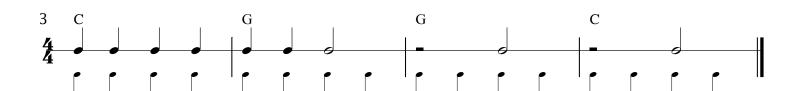
Grade 1 Stage 5

Revision

Rhythmic exercises








Melodic exercises

Voice: Strings



Voice: Vibraphone



Voice: Guitar

